

UNIVERSUUAT

In this booklet you will find out about all the procedures and documents you will need to get the residence card (TIE).

Who needs to get the TIE?

Non-EU citizens from outside the EU and EEA (Liechtenstein, Iceland, and Norway) or Switzerland, who have a visa for longer than 6 months:

- You need to obtain a "*Tarjeta de Identidad Extranjero*" (TIE) to remain legally in Spain for the duration of studies.
- TIE is an identification card issued to foreigners living in Spain.
- You have a maximum of 30 days after entering the European Union to make an appointment.





STEPS TO FOLLOW

- 1. Making an appointment at the Police Station
- 2. City hall registration *Empadronament*
- 3. How to fill in the application Form (EX-17)
- 4. How to pay for the application

RESEARCHERS PROFESSORS & STAFF	STUDENTS
,	
	\longrightarrow
	── ✓ ──
	─ √ ─
	── ✓ ──
	─ √ ─
	─ ✓ ─
	─ ✓ ─
	── ✓ ─
×	── ✓ ─
	X

REQUIRED DOCUMENTS

Form EX-17 (Original + copy)

Passport-size photos (2)

Passport or National Identity Card (copy + original)

City hall registration - Empadronament (Legal Registration Certificate)

Application fees

A copy of Appointment Confirmation (print it after you make an appointment online)

Medical Insurance or European Health Insurance Card

Sworn statement of having economic means during your stay in Spain

Enrolment letter (in Spanish)

Work contract



Click the following link to

MAKE THE APPOINTMENT

INTERNET CITA PREVIA

Por favor, seleccione la provincia donde desea solicitar la cita previa. a. Select the province (provincia). If you live in Vic, it should be **PROVINCIAS** Barcelona DISPONIBLES **BARCELONA** AVISO IMPORTANTE, BARCELONA. Barcelona - Trámites CNP: 1. Autorización de Regreso. Certificados UE. 3. Expedición de Tarjeta de Identidad de Extranjero **b.** Select Expedición de Tarjeta de Identidad de Extranjero 4. Certificados y Asignación NIE. 5. Expedición/Renovación de Documentos de Solicitantes de Asilo. c. Select POLICIA - TOMA DE HUELLAS Por favor, seleccione el trámite para el que desea solicitar la cita previa TRÁMITES DISPONIBLES PARA LA PROVINCIA Despliegue para ver trámites disponibles en esta provincia SELECCIONADA POLICIA- EXPEDICIÓN/RENOVACIÓN DE DOCUMENTOS DE SOLICITANTES DE ASILO POLICIA-AUTORIZACIONES DE REGRESO POLICIA-CERTIFICADOS UE d. Accept e. The next page lists the application documents, scroll down the page and click Entrar



MAKING AN APPOINTMENT

f. Complete fields with your information; passport, ID number or NIE number shown within your student visa, name, nationality and expiry date of your visa or passport.

INTERNET CITA PREVIA POLICIA-TOMA DE HUELLAS (EXPEDICIÓN DE TARJETA) Y RENOVACIÓN DE TARJETA DE LARGA DURACIÓN INTRODUZCA LOS DATOS DEL SOLICITANTE DE LA CITA Tipo de documento O D.N.I. PASAPORTE @ N.LE "N.I.E. Campo obligatorio *Nombre y apellidos Campo obligatorio *Pais de nacionalidad Seleccionar Fecha de Caducidad de su (dd/mm/aaaa) tarjeta actual "Por favor, valide el Captcha No soy un robot para poder continuar

g. Click accept

INTERNET CITA PREVIA

POLICIA-TOMA DE HUELLAS (EXPEDICIÓN DE TARJETA) Y RENOVACIÓN DE TARJETA DE LARGA DURACIÓN

Identidad del usuario de cita

A continuación puede seleccionar cualquiera de las siguientes opciones



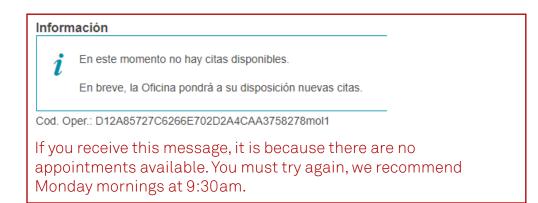
h. ASK for an appointment - Solicitar Cita.

If you want to check your appointment click on - *Consultar Citas Confirmadas*.

If you want to cancel an appointment, click on - Anular Cita.

- i. Choose one of the offices which appear in the list. Select the date and time of the appointment.
- j. Print appointment confirmation.

(The office in Vic is located in Carrer del Bisbe Morgades, 4)





TOWN HALL REGISTRATION - EMPADRONAMIENTO

REQUIRED DOCUMENTS

> Identity Card (Passport)

> Housing contract

Address:

Oficina Municipal d'Acollida

2 Edifici del Sucre C. de la Llotja, 1, 2nd floor (side entrance) Tel. 937027282

Opening Hours:

From Monday to Friday: 10am-13pm From Monday to Thursday: 16pm-18pm (except from 4 June to 20 September and public holidays)

You need to schedule an appointment at oficinaacollida@vic.cat.



3 HOW TO FILL IN THE APPLICATION FORM EX-17

Click the following link to

DOWNLOAD THE APPLICATION FORM

EX-17Solicitud de Tarjeta de Identidad de Extranjero (TIE)

a. Complete the form with your details.

- **b.** Fill in this part only if you have a legal
- c. Click on the marked boxes, as shown below
- 4.1. TIPO DE DOCUMENTO (art. 210)

representative in Spain

TARJETA INICIAL

☐ RENOVACIÓN DE TARJETA

4.2. SITUACIÓN EN ESPAÑA

Estancia por estudios, investigación-formación, intercambio, prácticas o voluntariado



Solicitud de Tarjeta de Identidad de Extranjero (TIE) (LO 4/2000 y RD 557/2011)

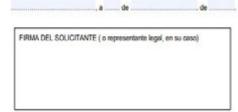
EX-17

Espacio	s para sellos	
de	s para sellos registro	
ue	Tegisuo	

PASAPORTE	N.I.E		
ler Apellido	2º Apellido		
Nombre		Se	xo(1) H M
Fecha de nacimiento ⁽²⁾	Lugar	País	
Nacionalidad	Estado civil ⁽³⁾	s C V	D Sp
Nombre del padre	Nombre de la madre		
Domicilio en España			N⁰ Piso
ocalidad	C.P.	Provincia	
ľeléfono móvil	F-mail		

d. Sign, date and print the document for the appointment







HOW TO PAY FOR YOUR APPLICATION

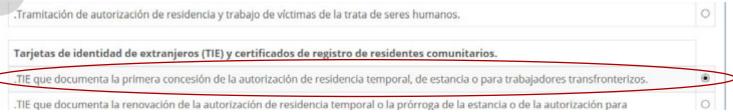
Click the following link to

FILL IN THE APPLICATION FORM

a. Complete your details: NIE / Passport number, Name and Address.



b. Select:



c. Complete the final section, select "*en effectivo*" to pay in cash as most banks only accept this method of payment.

Forma de pago (*)

© En efectivo () E.C. Adeudo en cuenta

Support Point

UVIC | UVIC·UCC

d. Click Descargar Impreso relienado print the document and take it to any bank to pay the fee. Once paid, they will stamp it so you will be able to hand it over during your appointment. We suggest you to go to Santander Bank (other banks usually request the NIE number to pay).